

Safe Harbor



This presentation and the accompanying slides (the "Presentation"), which have been prepared by **I G Petrochemical Limited (the "Company")**, have been prepared solely for information purposes and do not constitute any offer, recommendation or invitation to purchase or subscribe for any securities, and shall not form the basis or be relied on in connection with any contract or binding commitment whatsoever. No offering of securities of the Company will be made except by means of a statutory offering document containing detailed information about the Company.

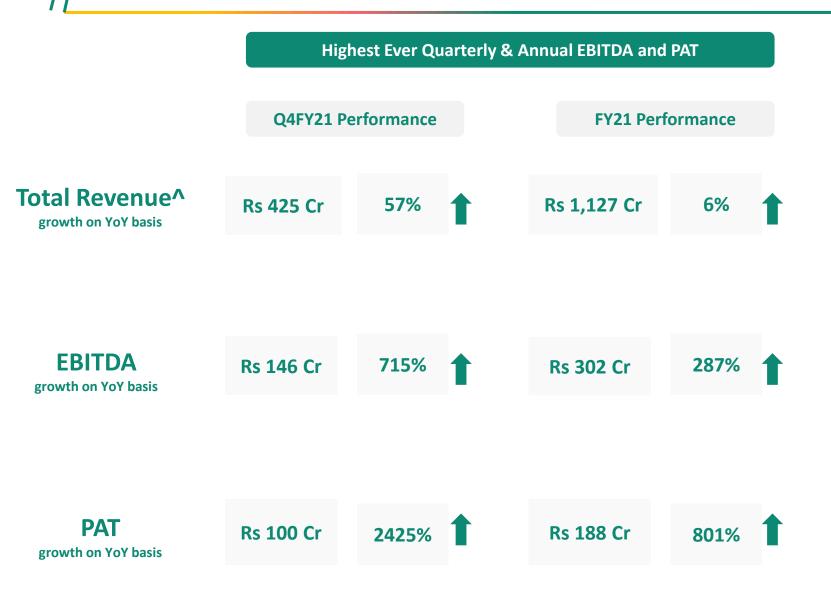
This Presentation has been prepared by the Company based on information and data which the Company considers reliable, but the Company makes no representation or warranty, express or implied, whatsoever, and no reliance shall be placed on, the truth, accuracy, completeness, fairness and reasonableness of the contents of this Presentation. This Presentation may not be all inclusive and may not contain all of the information that you may consider material. Any liability in respect of the contents of, or any omission from, this Presentation is expressly excluded.

This presentation contains certain forward looking statements concerning the Company's future business prospects and business profitability, which are subject to a number of risks and uncertainties and the actual results could materially differ from those in such forward looking statements. The risks and uncertainties relating to these statements include, but are not limited to, risks and uncertainties regarding fluctuations in earnings, our ability to manage growth, competition (both domestic and international), economic growth in India and abroad, ability to attract and retain highly skilled professionals, time and cost over runs on contracts, our ability to manage our international operations, government policies and actions regulations, interest and other fiscal costs generally prevailing in the economy. The Company does not undertake to make any announcement in case any of these forward looking statements become materially incorrect in future or update any forward looking statements made from time to time by or on behalf of the Company.



Stellar Performance





Key Highlights

- Demand for Phthalic Anhydride & Maleic Anhydride was high both in domestic as well International Markets
- Revenue from export was 10% due to high demand in domestic market
- Capacity addition of Phthalic Anhydride at PA4 unit was commercialised in Dec'20 and has achieved optimal utilisation in Q4FY21
- Advance Plasticizer is expected to commission in July 2021
- Our total repayment of long term debt was Rs 57 Crs, including prepayment of Rs 42 Crs of term loan obtained for PA-4 unit.
- The Board of Director has recommended a Dividend of Rs 7.5 each of face value Rs 10.0 each for FY21

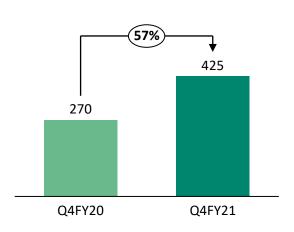
On Consolidated Basis ^ Includes Other Income

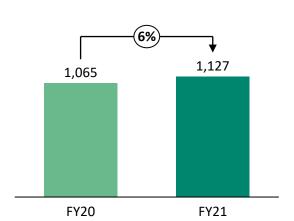
Strong Financial Returns



Margin

Revenue^ (Rs. Cr)

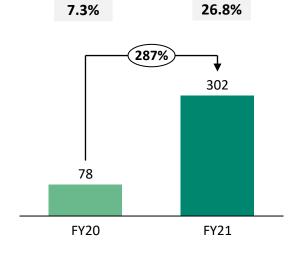


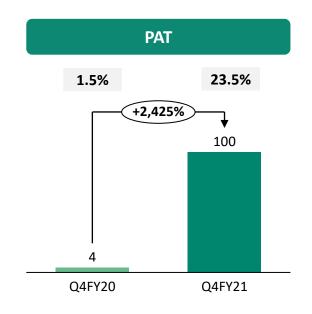


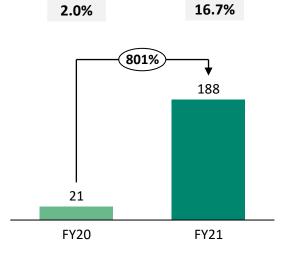
6.6% 34.3% 146

Q4FY21

Q4FY20







Profit & Loss Statement



Particulars (Rs. Cr)	Q4FY21	Q4FY20	Y-o-Y	FY21	FY20	Y-o-Y
Total Revenue ^	425.3	270.4	57%	1,126.9	1,064.8	6%
Total Raw Material	225.0	214.5		651.4	817.2	
Employee Expenses	25.5	16.2		70.7	60.2	
Other Expenses	29.1	21.8		102.9	109.6	
EBITDA	145.7	17.9	715%	301.9	78.1	287%
EBITDA Margin (%)	34.3%	6.6%		26.8%	7.3%	
Depreciation	10.5	7.4		34.1	29.9	
EBIT	135.2	10.4	1,195%	267.8	48.2	456%
EBIT Margin (%)	31.8%	3.9%		23.8%	4.5%	
Finance Cost	1.2	4.2		14.6	16.0	
Exceptional Items	0.0	0.3		0.6	0.3	
Profit before Tax	134.0	6.0	2,133%	252.6	31.9	692%
Tax	34.1	2.0		64.5	11.0	
Profit After Tax	99.9	4.0	2,425%	188.1	20.9	801%
PAT Margin (%)	23.5%	1.5%		16.7%	2.0%	
EPS	32.42	1.28		61.08	6.78	

On Consolidated Basis ^ Includes Other Income

Balance Sheet



Particulars (Rs. Cr)	Mar-21	Mar – 20
Non-Current assets		
Property, Plant and Equipment	698.3	467.0
Capital Work-In-Progress	131.9	339.5
Goodwill	2.0	2.0
Other Intangible Assets	0.3	2.4
Improvement in Leased Asset	1.0	0.0
Financial Assets		
Investments	5.8	0.2
Loans	0.0	0.0
Other Financial Assets	23.3	3.7
Non-Current Tax Assets	16.1	10.8
Other Non-Current Assets	8.1	10.1
Total Non-Current Assets	886.8	835.6
Current Assets		
Inventories	143.8	95.1
Financial Assets		
Investments	10.0	11.6
Trade Receivables	198.7	143.3
Cash and Cash Equivalents	35.0	8.0
Bank Balances	38.5	41.3
Loans	0.7	0.7
Other Financial Assets	0.3	14.3
Other Current Assets	9.8	11.6
Total Current Assets	437.0	325.9
Total Assets	1,323.8	1,161.4

Particulars (Rs. Cr)	Mar- 21	Mar – 20
Equity		
Equity Share Capital	30.8	30.8
Other Equity	791.2	601.9
Total Equity	822.0	632.7
Non-Current Liabilities		
Financial Liabilities		
Borrowings	89.8	147.4
Other Liabilities	9.5	20.4
Provisions	3.9	3.5
Deferred Tax Liabilities (Net)	69.6	62.9
Total Non-Current Liabilities	172.8	234.3
Current Liabilities		
Financial Liabilities		
Borrowings	36.1	39.5
Trade Payables	239.7	199.6
Other Financial Liabilities	41.9	49.8
Other Current Liabilities	10.3	3.4
Provisions	1.0	2.2
Current tax liabilities (Net)	0.0	0.0
Total Current Liabilities	329.0	294.4
Total Equity and Liabilities	1,323.8	1,161.4

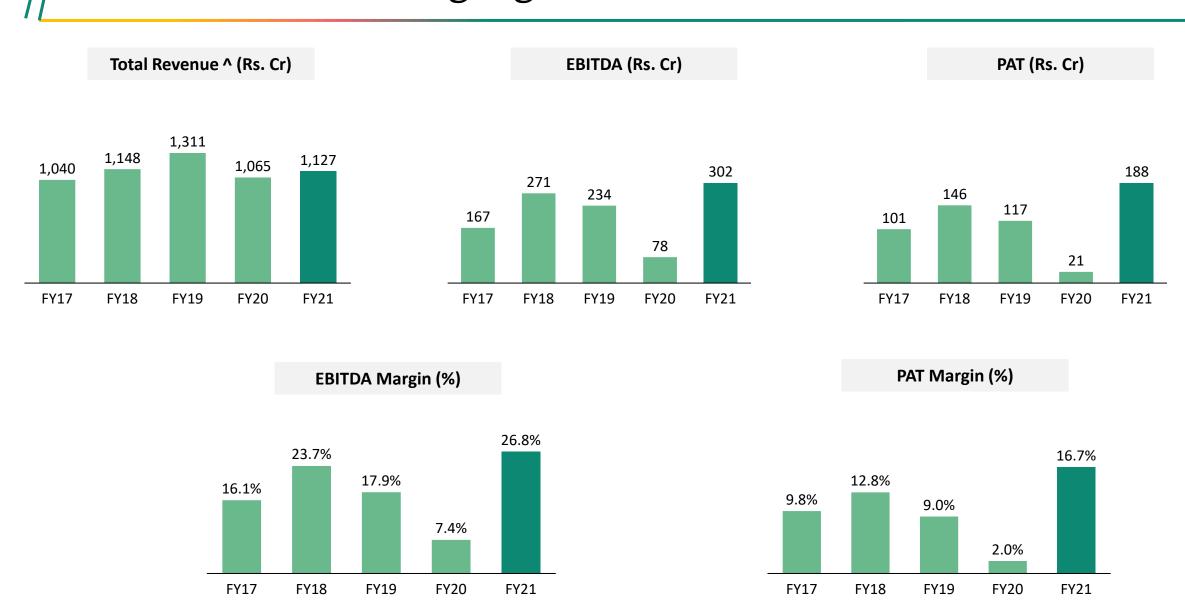
Cash Flow Statement



Particulars (Rs. Crs)		Mar-20
Net Profit Before Tax	252.6	31.9
Adjustments for: Non Cash Items / Other Investment or Financial Items	46.2	37.3
Operating profit before working capital changes	298.9	69.2
Changes in working capital	(52.9)	22.1
Cash generated from Operations	246.0	91.3
Direct taxes paid (net of refund)	62.7	7.6
Net Cash from Operating Activities		83.7
Net Cash from Investing Activities		(104.0)
Net Cash from Financing Activities	(80.3)	35.3
Net Decrease in Cash and Cash equivalents		15.0
Add: Cash & Cash equivalents at the beginning of the period		(13.9)
Cash & Cash equivalents at the end of the period		1.2

Historical Financial Highlights





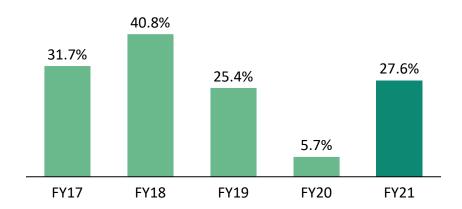
Key Ratios



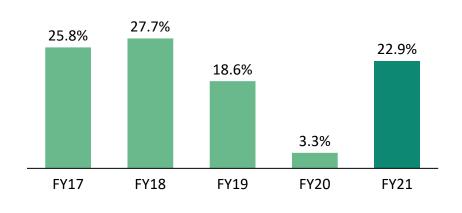




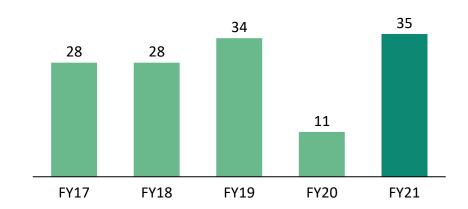
Return on Capital Employed(%)



Return on Equity(%)



Net Working Capital Days





India's Largest Phthalic Anhydride (PAN) Manufacturer





*PAN - Phthalic Anhydride, MAN - Maleic Anhydride

Our State of the Art Manufacturing Facilities



VISION

"To be a well-diversified chemicals company with a leadership position in Phthalic Anhydride Industry"





Plants are engineered with *Technical collaboration with Lurgi Gmbh*, *Germany* and are designed on the low energy-based processes



The company has a distinct sourcing and selling advantage due to its strategic location in the *Western Chemical Belt of India*



Post commissioning of the new PA4 plant, we are *a leading PAN* manufacturer in India and the global market and will enable the company to further ramp up its output for the demand-supply gap in India.



The plant is well connected with *road & port facilities*.



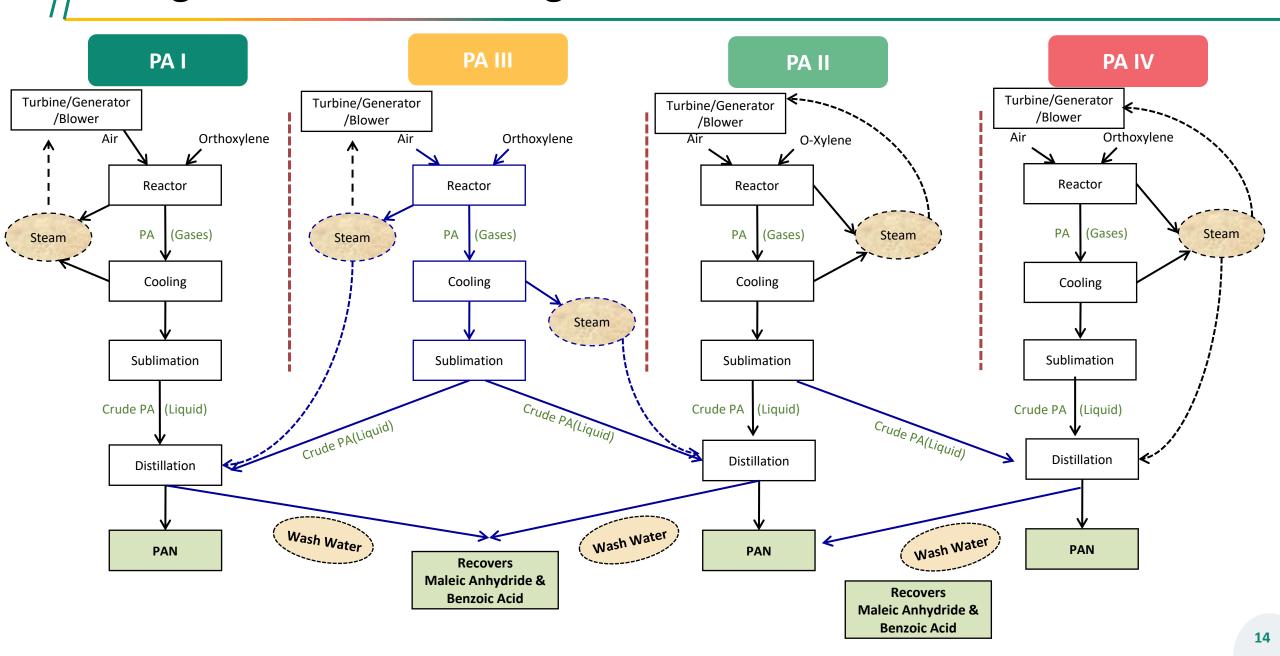
IGPL Plant at MIDC - Taloja, Maharashtra



Map not to scale. All data, information and maps are provided "as is" without warranty or any representation of accuracy, timeliness or completeness.

Integrated Manufacturing Process

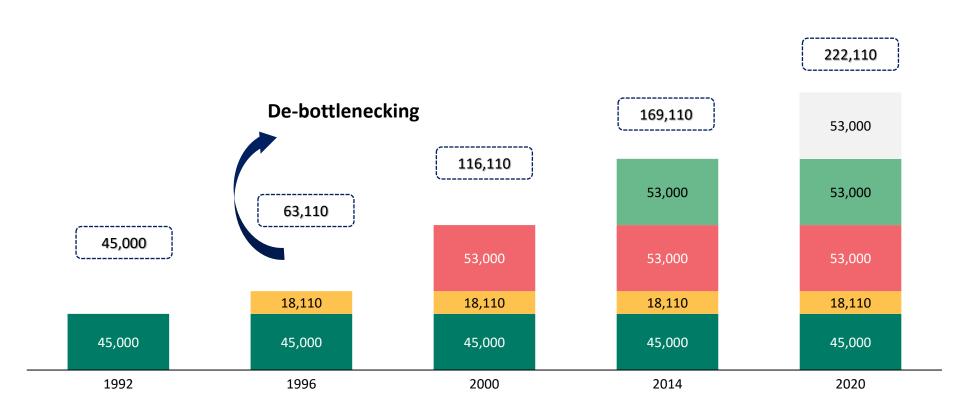




Our Manufacturing Capacities of PAN







125+ Clients

~55%

Revenue contribution from Paints, Plasticizer & **CPC Pigments Industries**

20+

End User Industries Served



The Company has also undertaken Significant Process Enhancement Initiatives along with capacity expansions and product diversification



Steam generated from the production process is used for Company's captive power requirements

Serving 20+ End User Industries



Plasticizers

- Used in manufacturing of poly vinyl chloride (PVC) products
- Shoes, wires & cables
- Pipes & hoses, boxes, containers
- · Packaging Films, Medical and surgical equipment

Alkyd Resins & Paints

- Paints
- Lacquers
- Dyes insect repellents
- Urethane polyester polyols

Unsaturated Polyester Resin

• Thermostat for manufacturing of fiberglass reinforced plastics for automobile, construction, marine and transportation industries

CPC Pigments

- Inks
- Photovoltaic cells
- Coatings



Phthalic Anhydride







Benzoic Acid









Maleic Anhydride

- Spandex (Elastics)
- Unsaturated Polyester Resins (UPR)
- Lubricating Oil Additives
- Personal Care Products
- Water Treatment
- Detergents
- · Insecticides and Fungicides.

Dyes

Perfumes

- **Topical medications**
- Insect repellants
- Food preservatives

Advance Plasticizers

- Incense sticks
- Perfumes
- Plastic packaging film

Board of Directors





Shri M M Dhanuka
Non-executive Chairman

Background: B.E. (Chem) and a founder member of the Company along with his brother Shri Shyam Sundar Dhanuka. Possesses varied experience and expertise in Chemical Industries, sales, marketing, commercial, board governance, production and technical.



Shri Nikunj Dhanuka
Managing Director & CEO

Background: Management Graduate and is associated with the company since 1998. In charge of the overall affairs of the Company. Under his leadership, the overall performance of the Company has been growing at a brisk pace with significant improvement in margins during the last few years.



Shri J.K Saboo
Executive Chairman

Background: Commerce & Law Graduate and is associated with the Company since 1991. Has more than 35 years of experience in the petrochemical industry & is in charge of the operations of the Company's Plant situated at Taloja.



Shri Rajesh R Muni Non-executive & Independent

Background: A fellow member of The Institute of Chartered Accountants of India. He is a senior partner of M/s R. R. Muni & Co., Practicing Chartered Accountants and has more than 41 years of vast experience in audit and taxation



*Dr. A. K. A. Rathi*Non-executive and Independent

Background: M.E. (Chem), Ph.D (Chem). He was associated with the Industries Department and Forest and Environment Department with the Government of Gujarat, Faculty of Planning and Public Policy, CEPT University, Ahmadabad



Dr. Vaijayanti PanditNon-executive and Independent

Background: Ph. D in Management studies from JBIMS. she was Vice President at Adfactors Group and headed FICCI West as the Sr. Director and was Secretary to Indian Merchants' Chamber



Capacity Expansion & Strategies



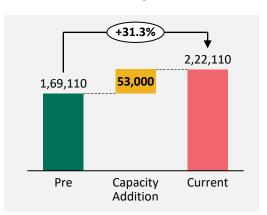
Commissioned

PA 4 Plant

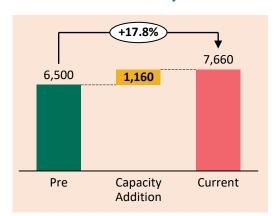
- Project Cost : Rs 345 Crore
- Loan: Rs 125 Crore (ECB)
- PAN Capacity of 53,000 MTPA
- Capacity commissioned in December, 2020

Post PA 4 Plant Expansion (MTPA)

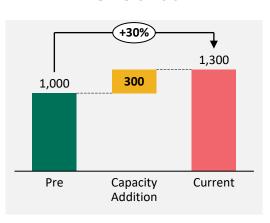
Phthalic Anhydride



Maleic Anhydride



Benzoic Acid



Upcoming

Advance Plasticizers

- Project Cost : Rs 40 Crore
- Capacity of 8,400 MTPA
- Capacity to be commission in July 2021

Upcoming

Greenfield Expansion

- Project Cost : ~Rs 600 Crore
- PAN Capacity of 80,000 MTPA & other Derivative Products
 - ~50% will be used for downstream products
 - ~50% balance for domestic & export demand
- Expected to commission in ~3 years

Expansion Rationale

The demand for PAN in domestic market is expected to increase due to Govt. focus on Infrastructure spending and demand growth in downstream products like Paints, Plasticizers, Polyvinyl chloride, Unsaturated polyester resins (UPR) etc., led by good GDP growth in India.

Objective

To diversify & increase revenue pie of downstream products & other derivatives

Size of Opportunities



Product	Phthalic Anhydride (PAN)	Maleic Anhydride (MAN)		H a
Indian Market Size	~4,50,000 – 4,75,000 MTPA	~70,000 - 75,000 MTPA		
End-User Industry Served	Multiple	Multiple	Rationale for Growth	n ir
Our Capacities	~222,000 MTPA	~7,660 MTPA		lı p
IGPL's Domestic Position	Largest with ~50% share	Sole Manufacturer		
Industry Expected Growt	h Single Digit	High Single Digit		C P b

Infrastructure Development

Higher private and government spending on social and industrial infrastructure leading to Strong & Constant domestic demand for the Products

Make in India Push

Govt. Initiative to encourage companies to manufacture in India and incentivize dedicated investments into manufacturing

Increase in Consumption

Increase fueled by rising demand for plasticizers, paints etc

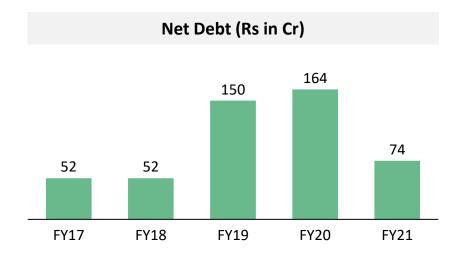
High Demand in Asia Pacific

Over 60% of the global PAN consumption is in ASIA Pacific and is expected to grow led by growing spend by private & Govt.

Sustainable Demand

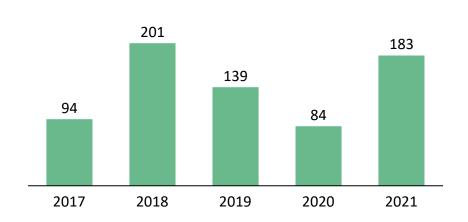
Strong Operating Cash Flow







Net Cash Flow Operating Activities (Rs in Cr)



Positive Operating Cash Flow

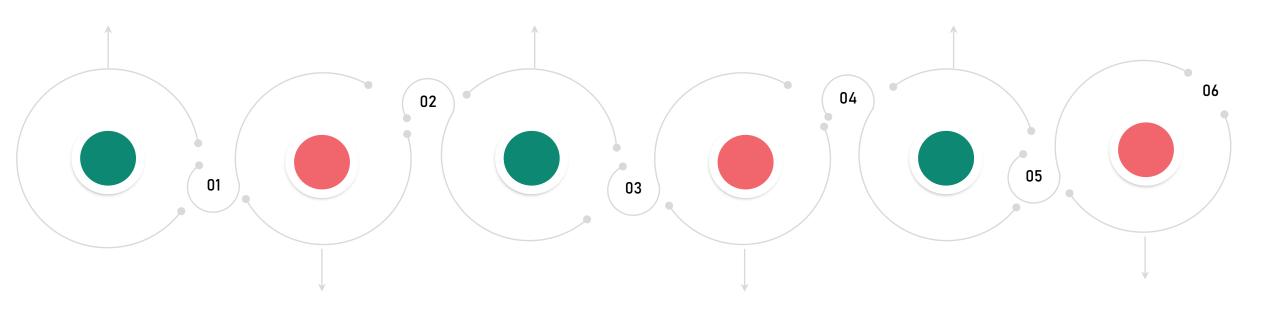
Way Forward



Cater To Increasing
Diverse End-user
Industries Of PAN

High Capacity Utilization & Recovery Process To Drive Efficiencies And Cost Reduction

To Complete Greenfield Project



Increase International Presence

To Commission New Downstream Advanced Plasticizers Diversification Into Downstream & Other Speciality Products

For further information, please contact



I G Petrochemicals Ltd

CIN: L51496GA1988PLC000915 Mr. Pramod Bhandari - CFO pbhandari@igpetro.com www.igpetro.com

$SGA^{rac{ ext{Strategic Growth Advisors}}{ ext{}}}$

Strategic Growth Advisors Pvt. Ltd.

CIN - U74140MH2010PTC204285

Mr. Shrikant Sangani

Email - shrikant.sangani@sgapl.net

+91 9619595686

www.sgapl.net

